Research Data Management for Bioimage Data at the HHU

What are user groups and permission levels in OMERO?



Tom Boissonnet





User groups in OMERO and where to find them

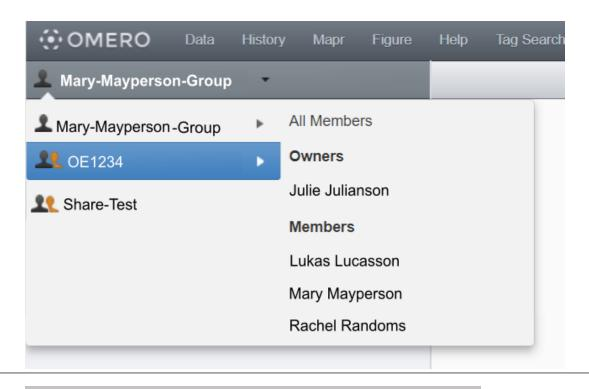
Find the groups and group members in OMERO.web















Which types of user groups exist in OMERO?



Prof Julie



Rachel



Mary



Lukas

- Uploaded data belongs to a specific user in a specific group
- In user groups, the users have different roles:
 - Group owner (one or more)
 - Group members
- The OMERO administrator has access to all groups
- Group owners can change group permission levels

Group permission levels

Private

Read-only

Read-Annotate

Read-Write





Group permission levels overview:



Private

Members can only see their own data. The owner can see all data. Good for data storage, but limits any collaboration.



Read-only

Members can see everyone's data, but not annotate, edit, or delete other's data. Owner has more rights.



Read-Annotate

Members can view and annotate other's data, but not edit or delete it. Owner has extended rights.



Can only be granted by an admin! Read-Write

Members can view, annotate, edit or delete other's data. Used as if all members co-own all data. Strong collaboration with high level of trust.





Which permissions exist?

Group type: private







Prof Julie (owner)



Rachel



Mary



Lukas









View





































Which permissions exist?

Group type: Read-only















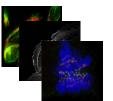


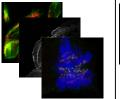
Prof Julie (owner)

Rachel



View







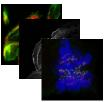


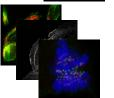
Mary



Annotate

















hhu.



Which permissions exist?

Group type: Read-Annotate







Prof Julie (owner)



Rachel



Mary



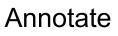
Lukas





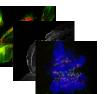


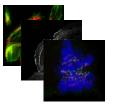
View

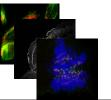








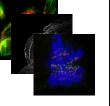


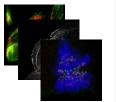




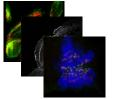


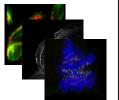






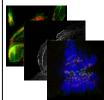


















Which permissions exist?

Group type: Read-Write







Prof Julie (owner)




Rachel



Mary



Lukas





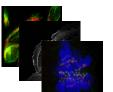


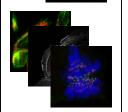
View

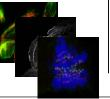










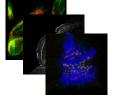


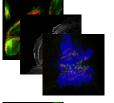


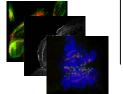




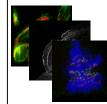


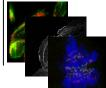

















Group rights and their effect on data handling

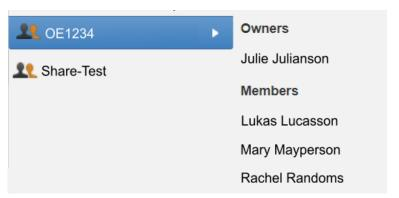
Very important / Warning !!!

- 1) It is possible to move Projects or Datasets to another group.
- Beware that if the target group has a more restrictive permission level than the source group, all user-based annotations may be lost without warning! Review the OMERO guides and test the procedure with unimportant test folders before moving annotated datasets!
- 2) Downgrading the permission level of a group to more restrictive leads to loss of all user-based annotations except those of the data owner.



OMERO – Default user groups at the HHU





Default group 1:

- According to "Arbeitsgruppe"
 - PI (with group owner rights)
 - All OMERO users of the same organisational unit are members
 - Group name: Equals the Arbeitsgruppe (AG_####)
 - Group type: Read-Annotate (can be changed by owner)



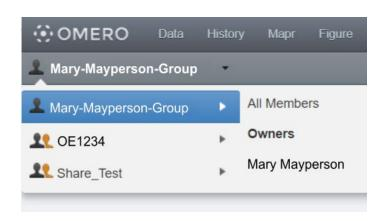


OMERO – Default user groups at the HHU

owner members



as invited by the owner



Default group 2:

- Personal group of each researcher
 - Researcher (with group owner rights)
 - Owner can invite other members
 - Group name:
 - "Firstname-Lastname-Group"
 - Group type: Private (can be changed by owner)





OMERO – Group administration

If specific other groups are required, please contact the OMERO administrator



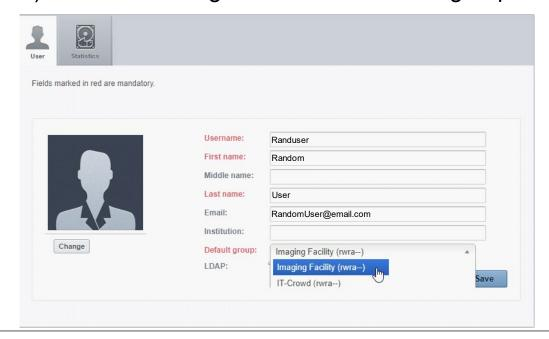


Change group settings in OMERO (here: as member in different groups)

1) Upper right corner (OMERO.web)



2) See user settings and choose default group







Change group settings in OMERO (here: as group owner)

1) Upper right corner (OMERO.web)



2) See group settings and edit as needed







OMERO – Default group for new users

- New users are allocated to the "default" group
- The OMERO administrator will move you to your PI's group
- NOTE: Do not upload data to OMERO before you are sure to be in the correct group!
- Change your user settings to set your default group





Contact

Please review the additional information material available on the website:

https://wiki.hhu.de/display/CAi/OMERO+usage

Contact:

- <u>tom.boissonnet@hhu.de</u> (OMERO administrator)
- <u>stefanie.weidtkamp-peters@hhu.de</u> (Light Microscopy Core Facility)



